
Enrollment and Credit Hour Report FINAL Fall 2014 Enrollment September 15, 2014



	Fall 2013 HC as of FINAL	Fall 2014 HC as of FINAL Year	One - % Change	Fall FTE 2013 as of FINAL

			Fall 2013 HC as of FINAL	Fall 2014 HC as of FINAL	One Year % Change	Fall FTE 2013 as of FINAL	Fall FTE 2014 as of FINAL	One Year % Change FTE
Degree	Major	Concentration						
Master of Education	Curriculum and Instruction	Cert in EC-6 and Sp. Ed. EC-12	1	4	300.00	1	2	122.22
		Mid Schl Math/Sci/Soc Stud 4-8	2	2	0.00	2	1	-33.33
		Mid Sch Read/Lang Arts/Eng 4-8	1	2	100.00	1	1	100.00
		None	19	32	68.42	14	23	69.92
	Educational Administration	None	35	35	0.00	23	22	-1.47
	Bilingual Education	None	4	3	-25.00	3	2	-30.00
	Educational Diagnostician	None	47	34	-27.66	33	24	-27.27
	Counselor Education	None	30	30	0.00	20	21	5.65
	Reading	None	11	11	0.00	8	8	0.00
Master of Fine Arts	Total	Total	16	21	31.25	16	21	31.25
	Studio Art	None	16	21	31.25	16	21	31.25

(Continued)

			Fall 2013 HC as of FINAL	Fall 2014 HC as of FINAL	One Year % Change	Fall FTE 2013 as of FINAL	Fall FTE 2014 as of FINAL	One Year % Change FTE
Degree	Major	Concentration						
Non-Degree Seeking Graduate	Post-Bacc w / Certification	All Level Art/Music/Span/P.E.	2	4	100.00	2	2	46.67
		Generalist EC-6	18	5	-72.22	13	3	-80.83
		All-Level Special Ed EC-12	8	1	-87.50	7	0	-98.33
		English/Language Arts 8-12	3	0		0	0	
		High School Certification 8-12	3	3	0.00	3	1	-66.67
		Mid Schl Math/Sci/Soc Stud 4-8	2	7	250.00	2	4	166.67
		None	5	1	-80.00	2	0	-94.44
	ADM/CERT/	None	0	2		0	1	
	Counselor Education Cert.	None	1	1	0.00	1	0	-33.33
	Educational Diagnostician Cert	None	1	0		0	0	
	Licensed Spec. School Psyc.	None	1	0		0	0	

<sup>\*</sup> FTE is calculated as (# FT Students) + (PT Hours/12) for undergrads, and (#FT Students) + (PT Hours/9) for graduate students.


### Enrollment and Credit Hour Report FINAL Fall 2014 Student Credit Hours (SCH) September 15, 2014

			Fall 2013 SCH as of FINAL	Fall 2014 SCH as of FINAL	One Year % Change
Level	College				
Undergraduate	School of Fine Arts	MUTH	3	0	
		THEA	0	5	
		WRIT	99	114	15.15
	The Honors College		599	873	45.74
		HNRS	599	873	45.74
	School of Humanities		6,844	6,519	-4.75
		CLAS	42	6	-85.71
		COMM	94	87	-7.45
		ENGL	2,793	2,808	0.54
		GOVT	795	1,086	36.60
		HIST	2,409	1,803	-25.16
		LATN	210	177	-15.71
		SOCI	225	120	-46.67
		SPAN	276	432	56.52

(Continued)

Note: Student Credit Hours taken by Undergraduate Students are reported by Course Subject, Student Credit Hours taken Graduate Students are reported by their Degree Program.

Office of Institutional Research and Effectiveness



### Enrollment and Credit Hour Report FINAL Fall 2014 Student Credit Hours (SCH) September 15, 2014

			Fall 2013 SCH as of FINAL	Fall 2014 SCH as of FINAL	One Year % Change
Level	College				
Undergraduate	College of Education and Behavioral Scie		2,689	2,444	-9.11
		EDBI	57	33	-42.11
		EDEC	44	33	-25.00
		EDRE	99	105	6.06
		EDSP	103	117	13.59
		EDUC	568	458	-19.37
		INDC	111	60	-45.95
		PSYC	1,707	1,638	-4.04
	College of Science and Mathematics		6,000	5,842	-2.63
		всмв	195	158	-18.97
		BIOL	2,384	2,299	-3.57
		CHEM	1,481	1,506	1.69
		MATH	1,617	1,614	-0.19
		PHYS	323	265	-17.96

Note: Student Credit Hours taken by Undergraduate Students are reported by Course Subject, Student Credit Hours taken Graduate Students are reported by their Degree Program.

### Enrollment and Credit Hour Report FINAL Fall 2014 Student Credit Hours (SCH) September 15, 2014


			Fall 2013 SCH as of FINAL	Fall 2014 SCH as of FINAL	One Year % Change
Level	College				
Undergraduate	School of Nursing and Allied Health		3,176	3,203	0.85
		KINE	1,027	1,190	15.87
		NURS	2,149	2,013	-6.33
	Total		5,316	6,134	15.39
	School of Christian Thought		339	521	53.69
		MAA	69	180	160.87
		MABL	42	72	71.43
		MAPH	57	45	-21.05
		MATS	171	224	30.99
	School of Fine Arts		240	318	32.50
		MFA	240	318	32.50

t Hours taken by Undergraduate Students are reported by Course Subject, s taken Graduate Students are reported by their Degree Program.

# Enrollment and Credit Hour Report FINAL Fall 2014 Student Credit Hours (SCH) by Schedule Type September 15, 2014

			Fall 2013 SCH as of FINAL	Fall 2014 SCH as of FINAL	One Year % Change
Level	College				
Undergraduate	Total	Total	30,237	31,840	





# Enrollment and Credit Hour Report FINAL Fall 2014 Sections by Schedule Type September 15, 2014

			Fall	2013	Fall	2014
			#	Hours	#	Hours
Level	College					
Undergraduate	The Honors College					
		Lab	4	0	10	0
		Independent Study			2	4
		Lecture	14	54	11	60
		Total	18	54	23	64
	School of Humanities					
		Lecture	179	529	124	364
		Internship	4	12	3	9
		Online 100%	3	9	6	18
		Total	186	550	133	391
	Smith College of Liberal Arts					
		Independent Study	1	3	2	6
		Lecture	31	31	31	93
		Total	32	34	33	99

(Continued)

# Enrollment and Credit Hour Report FINAL Fall 2014 Sections by Schedule Type September 15, 2014

			Fall 2013		Fall 2014	
			#	Hours	#	Hours
Level	College					
Undergraduate	School of Business					
		Lecture	52	156	52	156
		Internship	1	3	1	3
		Total	53	159	53	159



