Enrollment and Credit Hour Report Summer Term As of Census Enrollment July 13, 2020

HC and FTE		Summer 2019 as of CENSUS	Summer 2020 as of CENSUS	One Year % Change	Summer 2019 FTE as of CENSUS	Summer 2020 FTE as of CENSUS	One Year % Change FTE
Undergraduate	Total	822	850	3.41	405	403	-0.37
	Freshman	141	144	2.13	67	68	0.25
	Sophomore	109	123	12.84	51	60	15.91
	Junior	245	234	-4.49	131	119	-8.43
	Senior	325	343	5.54	155	154	-0.38
	Non-Degree Seeking	2	6	200.00	1	2	350.00
Post Baccalaureate							

Enrollment and Credit Hour Report Summer Term As of Census Enrollee Type July 13, 2020

	HC and FTE	Summer 2019 HC as of CENSUS	Summer 2020 HC as of CENSUS	One Year % Change	Summer 2019 FTE as of CENSUS	Summer 2020 FTE as of CENSUS	One Year % Change FTE
Undergraduate	Total	822	850	3.41	405	403	-0.37
	New First Time Freshman (0hrs)	46	42	-8.70	22	16	-28.74
	Transfer Student	43	58	34.88	29	33	14.00
	Post-Baccalaureate (Deg)	0	1		0	1	
	Continuing	707	723	2.26	345	345	-0.19
	Non-Degree Seeking	26	26	0.00	9	9	9.71
Post Baccalaureate	Total	18	4	-77.78	8	1	-83.00
	Post-Baccalaureate (Deg)	1	re	B p d p d 683.52 337.	44 0.96 20.1	6 re Btal	

Enrollment and Credit Hour Report Summer Term As of Census Student Campus July 13, 2020

HC and FTE	Summer 2019 HC as of CENSUS	as of	One Year % Change	Summer 2019 FTE as of CENSUS	Summer 2020	


Enrollment and Credit Hour Report Summer Term As of Census Main Campus by Enrollee Type, Headcount and SCH July 13, 2020

Main Campus Student HC and SCH	Summer 2019 HC as of CENSUS	Summer 2020 HC as of CENSUS	One Year % Change	Summer 2019 SCH as of CENSUS	


			Summer 2019 HC as of CENSUS	Summer 2020 HC as of CENSUS	One Year % Change	SwimmærT 2019 FTE as of CENSUS	j SEIM Mome 2020 FTE as of CENSUS	nt byDoctor9 Tf 354 One Year % Change FTE	I.72 ·
Degree	Major	Concentration							
Total	Total	Total	724		•				
				'					


			Summer 2019 HC as of CENSUS	Summer 2020 HC as of CENSUS	One Year % Change	Summer 2019 FTE as of CENSUS	Summer 2020 FTE as of CENSUS	One Year % Change FTE
Degree	Major	Concentration						
Master of Arts	Christian Counseling	Professional Life Coaching	0	1		0	0	
		None	18	16	-11.11	11	9	-20.59
	Christian Leadership	None	3	12	300.00	1	8	500.00
	Clinical Mental Health Counsel	Biblical Apologetics	1	1	0.00	1	1	0.00
		None	36	104	188.89	22	70	219.70
	Christian Psychology	None	0	3		0	2	
	Human Services Counseling	Professional Life Coaching	2	0		1	0	
		Marriage and Family Studies	0	1		0	1	
		None	0	2		0	1	
		Crisis Response	1	0		1	0	
		Human Sexuality	1	1	0.00			

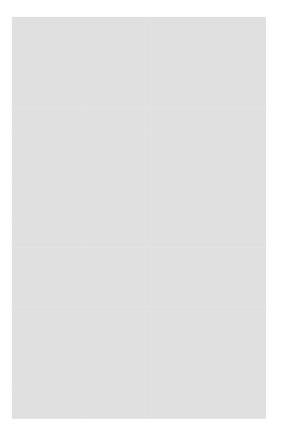
Summer 2019 HC as of CENSUS	Summer 2020 HC as of CENSUS	One Year % Change	Summer 2019 FTE as of CENSUS	Summer 2020 FTE as of CENSUS	One Year % Change FTE




			Summer 2019 HC as of CENSUS	Summer 2020 HC as of CENSUS	One Year % Change	Summer 2019 FTE as of CENSUS	Summer 2020 FTE as of CENSUS	One Year % Change FTE
Degree	Major	Concentration						
Master of Education	Total	Total	163	111	-31.90	118	81	-30.91
	Curr. and Instruc.w/Spec. in IT	None	7	3	-57.14	4	2	-50.00
	Curriculum and Instruction	None	29	31	6.90	21	23	9.68
	Curriculum and Instruc.w/Cert.	All Level Art/Music/ Span/P.E.	2	0		1	0	
		Composite Social Studies 7-12	1	0		0	0	
		Curriculum and Instruc. 7-12	6	3	-50.00	4	2	-33.33
		Generalist EC-6	11	11	0.00	8	9	12.50
		EC-6 Bilingual Ed.w/Int. Cert	2	2	0.00	1	1	0.00
		Cert in EC-6 and Sp. Ed. EC-12	1	0		1	0	

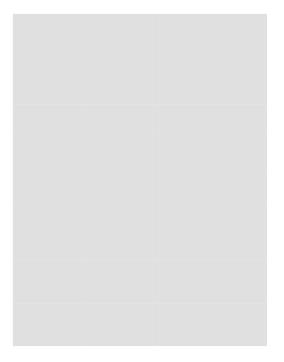






			Summer 2019 HC as of CENSUS	Summer 2020 HC as of CENSUS	One Year % Change	Summer 2019 FTE as of CENSUS	Summer 2020 FTE as of CENSUS	One Year % Change FTE
Degree	Major	Concentration						
Master of Science	Total	Total	215	246	14.42	142	170	19.47
	Human Resources Management	None	78	69	-11.54	47	44	-6.21
	Kinesiology-Spo rt Management	None	14	16	14.29	11	11	5.21
	Management & Entrepreneursh ip	None	14	4	-71.43	14	4	-71.43
	Nursing	Family Nurse Practitioner	57	130	128.07	37	94	158.36
		None	42	0		28	0	
		PNP - Primary Care	10	27	170.00	7	16	146.67






Enrollment and Credit Hour Report Summer Term As of Census Undergraduate Student Credit Hours (SCH) by Subject July 13, 2020

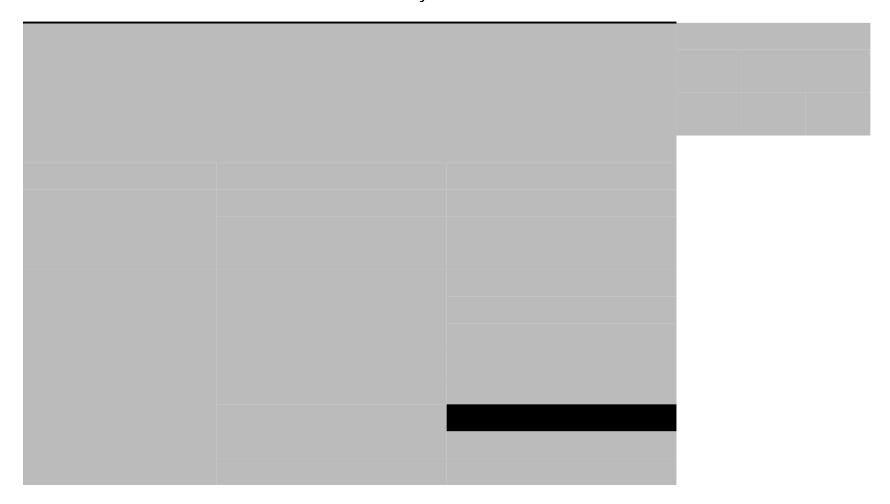
			Summer 2019 SCH as of CENSUS	Summer 2020 SCH as of CENSUS	One Year % Change
Level	College				
Undergraduate	Total		4,987	4,961	-0.52
	Dunham College of Business		819	978	19.41
		ACCT	126	114	-9.52
		BUSA	204	237	16.18
		ECON	69	69	0.00
		FINA	78	117	50.00
		MGMT	225	303	34.67
		MIS	66	48	-27.27
		MKTG	51	90	76.47
	School of Christian Thought		498	624	25.30
		CHRI	498	621	24.70
		CLAS	0	3	

Enrollment and Credit Hour Report Summer Term As of Census Undergraduate Student Credit Hours (SCH) by Subject July 13, 2020

			Summer 2019 SCH as of CENSUS	Summer 2020 SCH as of CENSUS	One Year % Change
Level	College				
Undergraduate	College of Science and Engineering		611	547	-10.47
		BIOL	320	335	4.69
		CHEM	124	109	-12.10
		MATH	51	87	70.59
		PHYS	116	16	-86.21
	School of Fine Arts		88	92	4.55
		ART	42	0	
		CNMA			

Enrollment and Credit Hour Report





				Course Leve	el
			Underg raduate	Graduate	e Student
			Summe r 2019	Summe r 2019	Summe r 2020
			SCH	SCH	SCH
Degree	Major	Concentration			
Master of Arts	Clinical Mental Health Counsel	Biblical Apologetics		6	6
		None		201	651
	Christian Psychology	None			18
	Human Services Counseling	Professional Life Coaching		9	
		Marriage and Family Studies			12
		None			6
		Crisis Response		9	.

			Course Leve	el
		Underg raduate	Graduate	e Student
		Summe r 2019	Summe r 2019	Summe r 2020
		SCH	SCH	SCH
Major	Concentration			
Pastoral Counseling	Professional Life Coaching		12	
	Human Sexuality			6
	Marriage and Family		6	
	Military and Vet. Care and Co.		3	3
Marriage and Family Therapy	None		27	156
Philosophy	None		21	6
	Pastoral Counseling Marriage and Family Therapy	Pastoral Counseling Professional Life Coaching Human Sexuality Marriage and Family Military and Vet. Care and Co. Marriage and Family Therapy None	Underg raduate Summe r 2019 SCH Major Concentration Pastoral Counseling Professional Life Coaching Human Sexuality Marriage and Family Military and Vet. Care and Co. Marriage and Family Therapy None	raduate Graduate Summe r 2019 SCH SCH Major Pastoral Counseling Professional Life Coaching Human Sexuality Marriage and Family Military and Vet. Care and Co. Marriage and Family Therapy None raduate Summe r 2019 SCH SCH Machine r 2019 SCH SCH A Machine r 2019 SCH SCH Machine r 2019 Machine r 2019 SCH SCH Machine r 2019 Machine r 2019 SCH SCH Machine r 2019 Machine r 2019 SCH SCH Machine r 2019 Machine r 2019 SCH SCH Machine r 2019 SCH SCH Machine r 2019 Machine r 2019 SCH SCH Machine r 2019 SCH SCH Machine r 2019 SCH SCH Machine r 2019 SCH SCH Machine r 2019 Machine r

			C	Course Leve	el
			Underg raduate	Graduate	Student
			Summe r 2019	Summe r 2019	Summe r 2020
			SCH	SCH	SCH
Degree	Major	Concentration			
Master of Business Admin.	Business Administration	Accounting			144
		General Business			142
		Entrepreneurship			35
		International Business			98
		Marketing			54
		None		234	80
		Org. Development & Change			

edit Hour Report As of Census rogram and Course Level , 2020

	-		
	С	ourse Leve	el
	Underg raduate	Graduate	Student
	Summe r 2019	Summe r 2019	Summe r 2020
Concentration			
None		36	18
None		201	213
All Level Art/Music/Span/P.E.		9	
Composite Social Studies 7-12		3	
Curriculum and Instruc. 7-12		33	22
Generalist EC-6		78	90
EC-6 Bilingual Ed.w/Int. Cert		12	12
0 11 50 / 10 000 / 405 / 71			000 040

Cert in EC-6 and Sp0SG4 1856 Td (Cert in EC-6 and Sp9C2 re B1 d BT /TT

earch and Effectiveness

			С	ourse Leve	el
			Underg raduate	Graduate	Student
			Summe r 2019	Summe r 2019	Summe r 2020
			SCH	SCH	SCH
Degree	Majorg.92 87.6 Td (r 2020)Tj 670.48	3 2 .16 re B ↑ d 0 d 677.28 41 2 ct4ame			


			С	ourse Leve	el
			Underg raduate	Graduate	Student
			Summe r 2019	Summe r 2019	Summe r 2020
			SCH	SCH	SCH
Degree	Major	Concentration			
Master of Fine Arts	Creative Writing	None			60
	Screenwriting	None			66
Master of International Busi	International Business	None	3	57	3
Master of Liberal Arts	Liberal Arts	None		36	3
Master of Science	Human Resources Management	None	3	421	417
	Kinesiology-Sport Management	None		102	104
				•	•

				Summer 2019 HC as of CENSUS	Summer 2020 HC as of CENSUS	One Year % Change	Summer 2019 SCH as of CENSUS	Summer 2020 SCH as of CENSUS	One Year % Change SCH	
Degree	Major	Concentration	Campus							
Total	Total	Total		724	898	24.03	4,452	5,991	34.57	
Doctor of Education	Total	Total	HBU j1(Year %)Tj ET BT <i>l</i>	ГТ4 11.09 Т	f80e B *10 d 0	d 192.48 G 5	28 0.48 5.2 11	.09 Tf 27 83	₹Td(C

		Summer 2019 HC as of CENSUS	Summer 2020 HC as of CENSUS	One Year % Change	Summer 2019 SCH as of	


				Summer 2019 HC as of CENSUS	Summer 2020 HC as of CENSUS	One Year % Change	Summer 2019 SCH as of CENSUS	Summer 2020 SCH as of CENSUS	One Year % Change SCH
Degree	Major	Concentration	Campus						
Master of Arts	Christian Leadership	None	HBU Main Campus	2	7	250.00	6	42	600.00
			Online	1	5	400.00	6	30	400.00
	Clinical Mental Health Counsel	Biblical Apologetics	HBU Main Campus	1	1	0.00	6	6	0.00
		None	HBU Main Campus	24	61	154.17	132	393	197.73
			Online	12	43	258.33	69	258	273.91
	Christian Psychology	None	HBU Main Campus	0	3		0	18	


				Summer 2019 HC as of CENSUS	Summer 2020 HC as of CENSUS	One Year % Change	Summer 2019 SCH as of CENSUS	Summer 2020 SCH as of CENSUS	One Year % Change SCH
Degree	Major	Concentration	Campus						
Master of Arts	Human Services Counseling	Professional Life Coaching	Online	2	0		9	0	
		Marriage and Family Studies	Online	0	1		0	12	
		None	Online	0	2		0	6	
		Crisis Response	Online	1	0		9	0	
		Human Sexuality	Online	1	1	0.00	9	9	0.00
		Marriage and Family	Online	2	4	100.00	6	15	150.00
	Counseling	None	HBU Main Campus	18	5	-72.22	99	18	



				Summer 2019 HC as of CENSUS	Summer 2020 HC as of CENSUS	One Year % Change	Summer 2019 SCH as of CENSUS	Summer 2020 SCH as of CENSUS	One Year % Change SCH
Degree	Major	Concentration	Campus						
Master of Accountancy	Total	Total	HBU Main Campus	5	0		24	0	
	Accounting	None	HBU Main Campus	5	0		24	0	
Master of Business Admin.	Total	Total	HBU Main Campus	37	54	45.95	184	347	88.59
			Online	10	30	200.00	50	241	382.00
	Business Administration	Accounting	HBU Main Campus	0	19		0	144	
		General Business	HBU Main Campus	0	6		0	42	
			Online	0	14		0	100	
		Entrepreneurs hip	HBU Main Campus	0	1		0	6	
			Online	0	3		0	29	

				Summer 2019 HC as of CENSUS	Summer 2020 HC as of CENSUS	One Year % Change	Summer 2019 SCH as of CENSUS	Summer 2020 SCH as of CENSUS	One Year % Change SCH
Degree	Major	Concentration	Campus						
		International Business	HBU Main Campus	0	11		0	57	







				Summer 2019 HC as of CENSUS	Summer 2020 HC as of CENSUS	One Year % Change	Summer 2019 SCH as of CENSUS	Summer 2020 SCH as of CENSUS	One Year % Change SCH
Degree	Major	Concentration	Campus						
Master of Education	Curriculum and Instruc.w/ Cert.	Mid Sch Read/Lang Arts/Eng 4-8	HBU Main Campus	0	1		0	9	
		Math Studies 4-8	HBU Main Campus	1	0		6	0	
		None	HBU Main Campus	1	0		6	0	
		Science 7-12 w/Certification	HBU Main Campus	0	1		0	6	
	Educational Administration	None	HBU Main Campus	49	16	-67.35	362	162	-55.25
			Online	11	10	-9.09	57	54	-5.26
	Bilingual Education	None	HBU Main Campus	0	1		0	9	
	Educational Diagnostician	None	HBU Main Campus	19	8	-57.89	183	45	-75.41

			,	10, 2020		
				Summer 2019 HC as of CENSUS	Summe 2020 H as of CENS	
Degree	Major	Concentration	Campus			
Master of Education	Higher Education	Counseling	HBU Main Campus	7		
		Higher EdBusiness Management	HBU Main Campus	2		
		Christian Studies	HBU Main Campus	0		
		Educational Technology	HBU Main Campus	0		
		None	HBU Main			

				Summer 2019 HC as of CENSUS	Summer 2020 HC as of CENSUS	One Year % Change	Summer 2019 SCH as of CENSUS	Summer 2020 SCH as of CENSUS	One Year % Change SCH
Degree	Major	Concentration	Campus						
Master of Fine Arts	Total	Total	HBU Main Campus	0	19		0	126	
	Creative Writing	None	HBU Main Campus	0	10		0	60	
	Screenwriting	None	HBU Main Campus	0	9		0	66	
Master of International Busi	Total	Total	HBU Main Campus	13	1	-92.31	60		






			Summer 2019 SCH as of CENSUS	Summer 2020 SCH as of CENSUS	One Year % Change
Level	College				
Undergraduate	Total	Total	4,987	4,961	-0.52
	Dunham College of Business	Total	819	978	19.41
		Lecture	228	3	-98.68
		Internship	30	3	-90.00
		Online 100%	561	972	73.26
	School of Christian Thought	Total	498	624	25.30
		Lecture	84	3	-96.43
		Online 100%	414	621	50.00
	College of Science and Engineering	Total	611	547	-10.47
		Lab	0	0	
		Lecture	611	547	-10.47
	School of Fine Arts	Total	88	92	4.55
		Online-Hybrid	6	0	
		Lecture	10	14	40.00
		Online 100%	72	78	8.33

			Summer 2019 SCH as of CENSUS	Summer 2020 SCH as of CENSUS	One Year % Change
Level	College				
Undergraduate	School of Humanities	Total	1,377	1,251	-9.15
		Online-Hybrid	3	0	
		Lecture	405	159	-60.74
		Online 100%	969	1,092	12.69
	College of Education and Behavioral Scie	Total	672	784	16.67
		Online-Hybrid	36	3	-91.67
		Lecture	12	19	58.33
		Online 100%	624	762	22.12
	School of Nursing and Allied Health	Total	922	685	-25.70
		Lab	0	0	
		Online-Hybrid	63	0	
		Lecture	111	222	100.00
		Online 100%	748	463	-38.10


			Summer 2019 SCH as of CENSUS	Summer 2020 SCH as of CENSUS	One Year % Change
Level	College				
Graduate Student	Total	Total	4,452	5,991	34.57
	Dunham College of Business	Total	881	1,058	20.09
		Online-Hybrid	78	57	-26.92
		Lecture	291	3	-98.97
		Internship	6	3	-50.00
		Online 100%	506	995	96.64
	School of Christian Thought	Total	264	489	85.23
		Lecture	48	63	31.25
		Online 100%	216	426	97.22
	School of Fine Arts	Total	0	126	
		Online-Hybrid	0	78	
		Lecture	0	48	
	School of Humanities	Total	54	9	-83.33
		Lecture	54	0	
		Online 100%	0	9	

			Summer 2019 SCH as of CENSUS	Summer 2020 SCH as of CENSUS	One Year % Change
Level	College				
Graduate Student	College of Education and Behavioral Scie	Total	2,512	3,179	26.55
		Online-Hybrid	1,064	384	-63.91
		Independent Study	0	6	
		Lecture	497	323	-35.01
		Online 100%	951	2,466	159.31
	School of Nursing and Allied Health	Total	741	1,130	52.50
		Online 100%	741	1,130	52.50
Total	Total	Total	9,439	10,952	16.03

Enrollment and Credit Hour Report Summer Term As of Census Business and Education Leveling Courses by Schedule Type July 13, 2020



Enrollment and Credit Hour Report Summer Term As of Census



Enrollment and Credit Hour Report Summer Term As of Census Graduate Cohort Enrollment by Degree July 13, 2020

		Summer 2019 as of CENSUS	Summer 2020 as of CENSUS	One Year % Change	Summer 2019 SCH as of CENSUS	Summer 2020 SCH as of CENSUS	One Year % Change SCH
Degree							
		176	133	-24.43	1,215	922	-24.12
Master of Divinity		13	22	69.23	57	132	131.58
	Cohort	2	2	0.00	6	15	150.00
	On Campus	11	14	27.27	51	75	47.06
	Online	0	6	•	0	42	
Master of Education		163	111	-31.90	1,158	790	-31.78
	Cohort	53	10	-81.13	452	120	-73.45
	On Campus	72	62	-13.89	466	421	-9.66
	Online	38	39	2.63	240	249	3.75

Students pursuing multiple certificates are reported for each certificate, these numbers also reflect certificates pursued by degree-seeking students.