Enrollment and Credit Hour Report FINAL Spring 2022, at Census Student Campus February 3, 2022

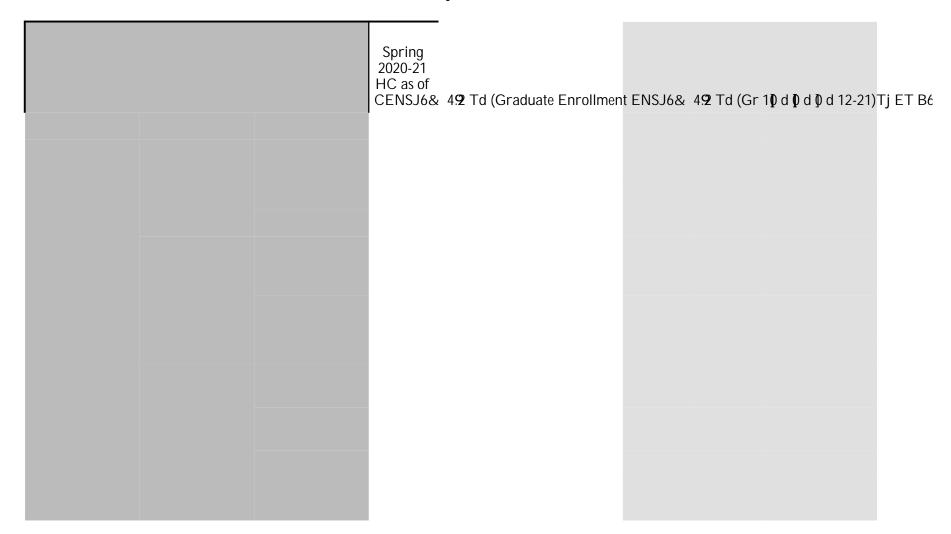
HC and FTE		Spring 2020-21 HC as of CENSUS	Spring 2021-22 HC as of CENSUS	One Year % Change	Spring 2020-21 FTE as of CENSUS	Spring 2021-22 FTE as of CENSUS	One Year % Change FTE
Undergraduate	Total	2,382	2,436	2.27	2,095	2,131	1.70
	HBU Main Campus	2,050	2,127	3.76	1,946	1,995	2.49
	Online	332	309	-6.93	149	136	-8.61
Post Baccalaureate	Total	13	7	-46.15	11	5	-55.56
	HBU Main Campus	10	5	-50.00	10	4	-56.41
	Online	3	2	-33.33	2	1	-50.00
Graduate Student	Total	1,323	1,358	2.65	746	804	7.76
	HBU Main Campus	654	643	-1.68	437	429	-1.98
	Online	669	715	6.88	309	375	21.55
Total	Total	3,718	3,801	2.23	2,853	2,940	3.06

^{*} FTE is calculated as (# FT Students) + (PT Hours/12) for undergrads, and (#FT Students) + (PT Hours/9) for graduate students.

Enrollment and Credit Hour Report

Enrollment and Credit Hour Report FINAL Spring 2022, at Census

			Spring 2020-21 HC as of CENSUS	Spring 2021-22 HC as of CENSUS	One Year % Change	Spring 2020-21 FTE as of CENSUS	Spring 2021-22 FTE as of CENSUS	One Year % Change FTE
Degree	Major	Concentration						
Total	Total	Total	1,323	1,358	2.65	746	804	7.76
Doctor of Education	Total	Total	136	163	19.85	68	78	15.20
	Exec. Educational Leadership	None	93	97	4.30	48	48	




			Spring 2020-21 HC as of CENSUS	Spring 2021-22 HC as of CENSUS	One Year % Change	Spring 2020-21 FTE as of CENSUS	Spring 2021-22 FTE as of CENSUS	One Year % Change FTE
Degree	Major	Concentration						
Master of Arts	Clinical Mental Health Counsel	None	180	228	26.67	115	136	18.55
		Marriage and Family	1	2	100.00	1	2	200.00
	Christian Psychological Studie	None	0	1		0	1	
	Christian Psychology	None	6	7	16.67	4	6	41.67
	History	None	8	6	-25.00	6	4	-35.29
	Human Services	Professional Life Coaching	0	1		0	0	
		None	0	5		0	2	
		Marriage and Family	0	2		0		

			Spring 2020-21 HC as of CENSUS	Spring 2021-22 HC as of CENSUS	One Year % Change	Spring 2020-21 FTE as of CENSUS	Spring 2021-22 FTE as of CENSUS	One Year % Change FTE
Degree	Major	Concentration						
Master of Arts	Human Services Counseling	Marriage and Family Studies	3	0		1	0	
		Professional Life Coaching	10	3	-70.00	5	1	-80.00
		None	2	4	100.00	1	2	66.67
		Addiction and Recovery	1	0		0	0	
		Crisis Response	0	1		0	0	
		Human Sexuality	2	1	-50.00	1	1	-25.00
		Marriage and Family	11	10	-9.09	5	4	-18.75
	Counseling	None	1	0		0	0	
	Intercultural Studies	None	2	0		1	0	
	Marriage and Family Therapy	None	39	55	41.03	19	29	50.00
	Philosophy	None	7	9	28.57	6	7	18.52

(Continued)

			Spring 2020-21 HC as of CENSUS	Spring 2021-22 HC as of CENSUS	One Year % Change	Spring 2020-21 FTE as of CENSUS	Spring 2021-22 FTE as of CENSUS	One Year % Change FTE
Degree	Major	Concentration						
Master of Business	Total	Total						
Admin.			124	119	-4.03	61	65	6.72
	Business Administration	Accounting	12	6	-50.00	5	3	-40.00
		Data Analytics	2	2	0.00	1	1	50.00
		General Management	40	38	-5.00	23	19	-17.24
		Entrepreneursh ip	10	6	-40.00	5	4	-26.53
		International Business	23	19	-17.39	10	10	-1.15
		Marketing	5	11	120.00	2	7	231.58
		None	14	12	-14.29	7	6	-6.78
		Org. Development & Change	15	14	-6.67	8	8	-2.82
		Sustainability	0	1		0	1	
	Data Analytics	None	3	10	233.33	1	8	



		Spring 2020-21 HC as of CENSUS	Spring 2021-22 HC as of CENSUS	One Year % Change	Spring 2020-21 FTE as of CENSUS	Spring 2021-22 FTE as of CENSUS	One Year % Change FTE	
Degree	Major	Concentration						
Master of Education	Curriculum and Instruction	Generalist EC-6	1	0		1	0	
		EC-6 Bilingual Ed.w/Int. Cert	0	1		0	1	
		None	36	28	-22.22	18	15	-17.90
	Curriculum and Instruc.w/Cert.	All Level Art/Music/ Span/P.E.	3	3	0.00	2	2	0.00
		Curriculum and Instruc. 7-12	3	4	33.33	2	3	60.00
		Generalist EC-6	9	6	-33.33	7	4	-42.37
		EC-6 Bilingual Ed.w/Int. Cert	4	5	25.00	4		

			Spring 2020-21 HC as of CENSUS	Spring 2021-22 HC as of CENSUS	One Year % Change	Spring 2020-21 FTE as of CENSUS	Spring 2021-22 FTE as of CENSUS	One Year % Change FTE
Degree	Major	Concentration						
Master of Education	Prof. School Counseling	None	3	4	33.33	1	2	50.00
	Reading	None	11	5	-54.55	8	4	-45.83
Master of Fine Arts	Total	Total	41	47	14.63	41	46	11.38
	Studio Art	None	23	28	21.74	23	27	17.39
	Creative Writing	None	10	11	10.00	10	11	6.67
	Screenwriting	None	8	8	0.00	8	8	0.00
Master of Liberal Arts	Total	Total	4	2	-50.00	3	2	-37.50
	Liberal Arts	None	4	2	-50.00	3	2	-37.50

(Continued)

			Spring 2020-21 HC as of CENSUS	Spring 2021-22 HC as of CENSUS	One Year % Change	Spring 2020-21 FTE as of CENSUS	Spring 2021-22 FTE as of CENSUS	One Year % Change FTE
	Major	Concentration				A e	/ I	
jree GR	Total	Total	23	46	100.00	10	18	73.63
	Undeclared	None	0	1		0	1	
	Post-Bacc w / Certification	Att/Music/ Span/P.E.	1	1	0.00	0	0	

.it d **⊉** el

33 nal Studid**⊉** 41.it d **⊉** el

			Spring 2020-21 HC as of CENSUS	Spring 2021-22 HC as of CENSUS	One Year % Change	Spring 2020-21 FTE as of CENSUS	Spring 2021-22 FTE as of CENSUS	One Year % Change FTE
Degree	Major	Concentration						
Non-Degree Seeking GR	Licensed Prof. Counselor	None	2	27	1250.00	1	10	1400.00
	Licensed Spec. School Psyc.	None	3	1	-66.67	1	0	-76.92

^{*} FTE is calculated as (# FT Students) + (PT Hours/12) for undergrads, and (#FT Students) + (PT Hours/9) for graduate students.

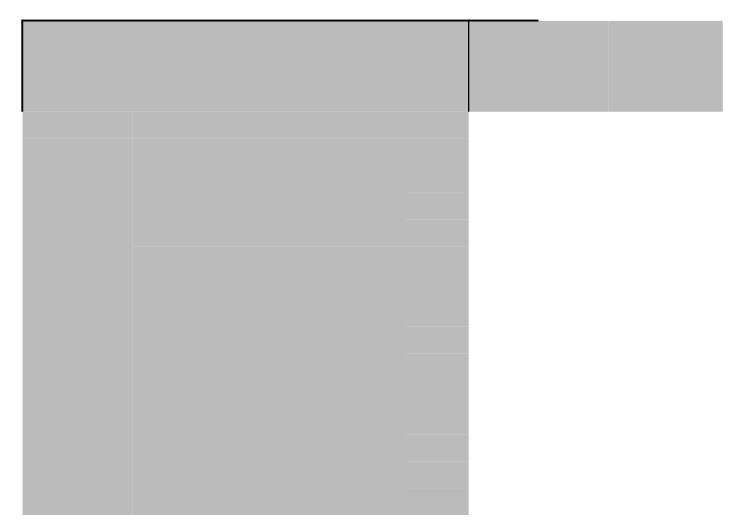
Enrollment and Credit Hour Report FINAL Spring 2022, at Census Student Credit Hours (SCH) by Student Level February 3, 2022

	Spring 2020-21 SCH as of CENSUS	Spring 2021-22 SCH as of CENSUS	One Year % Change
Student Level			
Undergraduate	29,401	29,549	0.50
Graduate Student	6,984	7,510	

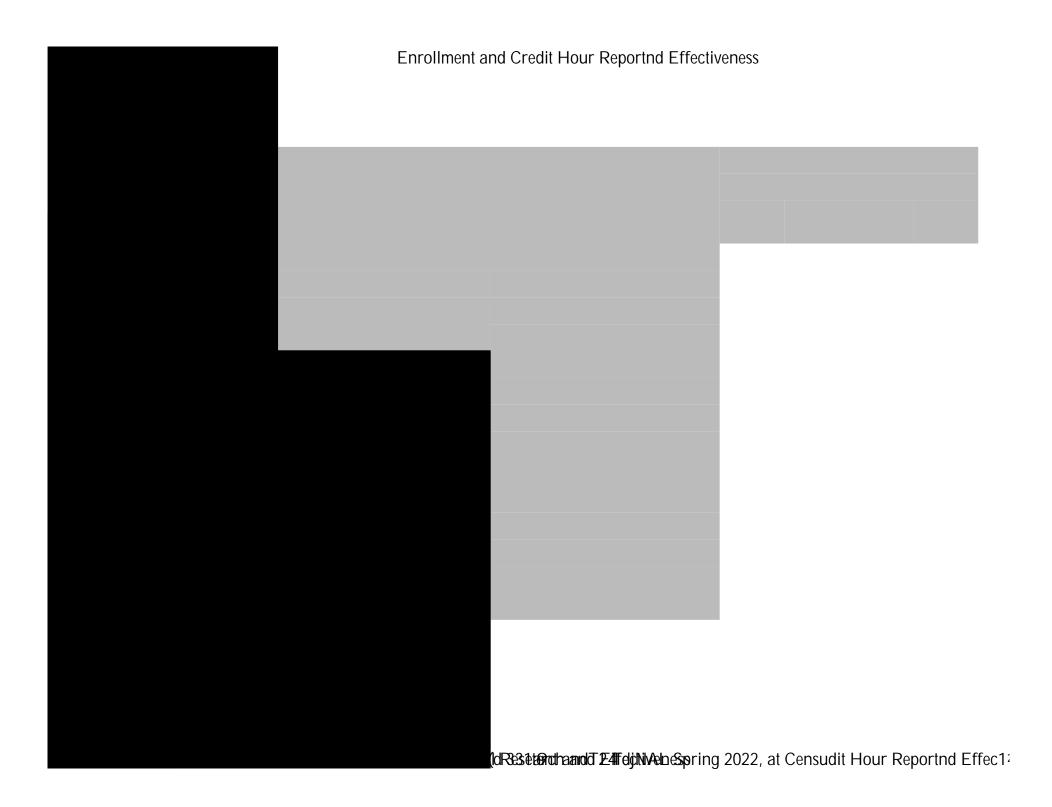
		Spring 2020-21 SCH as of CENSUS	Spring 2021-22 SCH as of CENSUS	One Year % Change
Level	College			

			Spring 2020-21 SCH as of CENSUS	Spring 2021-22 SCH as of CENSUS	One Year % Change
Level	College				
Undergraduate	School of Christian Thought		2,220	2,332	5.05
		APOL	12		

			Spring 2020-21 SCH as of CENSUS	Spring 2021-22 SCH as of CENSUS	One Year % Change
Level	College				
Undergraduate	College of Science and Engineering	ENSC	270	367	35.93
		MATH	1,402	1,564	11.55
		PHYS	184	236	28.26
	School of Fine Arts		2,438	0	
		ART	940	0	
		CNMA			



			Spring 2020-21 SCH as of CENSUS	Spring 2021-22 SCH as of CENSUS	One Year % Change
Level	College				
Undergraduate	School of Nursing and Allied Health		4,817	3,085	-35.96
		KINE	1,309	1,208	-7.72
		NURS	3,508	1,877	-46.49
Total	Total		29,401	29,549	0.50




Enrollment and Credit Hour Report FINAL Spring 2022, at Census Graduate Student SCH by Program and Course Level February 3, 2022

			Course Level				
			Undergi	raduate	Graduate	Student	
			Spring 2020-21	Spring 2021-22	Spring 2020-21	Spring 2021-22	
			SCH	SCH	SCH	SCH	
Degree	Major	Concentration					

Enrollment and Credit Hour Report FINAL Spring 2022, at Census Graduate Student SCH by Program and Course Level February 3, 2022

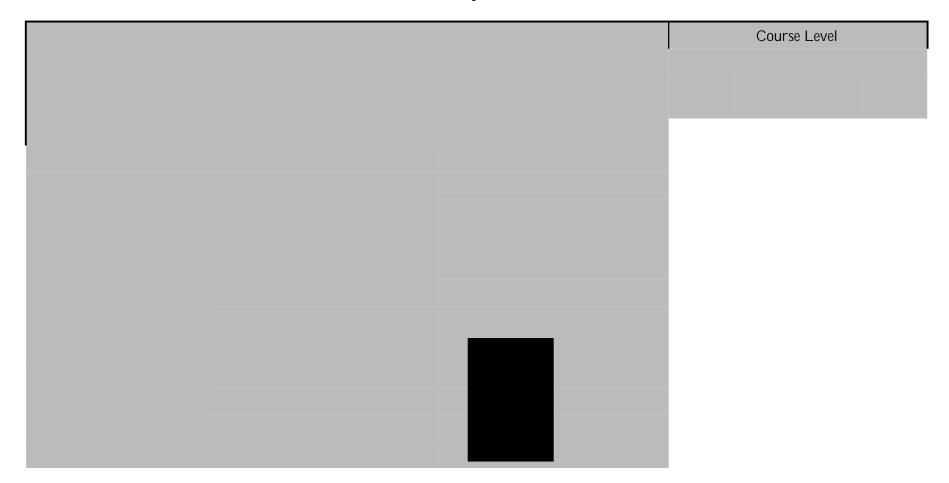
				Course	e Level	
			Underg	Undergraduate		Student
			Spring 2020-21	Spring 2021-22	Spring 2020-21	Spring 2021-22
			SCH	SCH	SCH	SCH
Degree	Major	Concentration				
Master of Arts	Psychology	Licensed Spec. School Psyc.			294	89
		Licensed Spec Respecialization			18	3
		None			313	272
		Specialist in School Psyc.			241	437
	Theological Studies	Biblical Languages			6	27
		Biblical Studies			12	27
		Entrepreneurial Leadership				13
		Biblical Languages Track			6	
		None			107.	

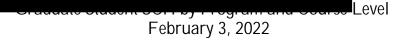
Office of Institutional Research and Effectiveness





Enrollment and Credit Hour Report FINAL Spring 2022, at Census Graduate Student SCH by Program and Course Level February 3, 2022









Enrollment and Credit Hour Report FINAL Spring 2022, at Census Graduate Student Enrollment by Program and Campus February 3, 2022

			i ebi dai	y 3, 2022			
				Spring 2020-21 HC as of CENSUS	Spring 2021-22 HC as of CENSUS	One Year % Change	Sprin 2020- SCH c CEN
Degree	Major	Concentration	Campus				
Total	Total	Total		1,323	1,358	£ 86.94	3 re B




Enrollment and Credit Hour Report FINAL Spring 2022, at Census Graduate StucB00 RG ollmentby Programt and ampsus



Office of Institutional Research and Effectiveness

		Spring 2020-21 HC as of CENSUS	Spring 2021-22 HC as of CENSUS	One Year % Change	Spring	



				Spring 2020-21 HC as of CENSUS	Spring 2021-22 HC as of CENSUS	One Year % Change	Spring 2020-21 SCH as of CENSUS	Spring 2021-22 SCH as of CENSUS	One Year % Change SCH
Degree	Major	Concentration	Campus						
Master of Arts	Theological Studies	Entrepreneuri al Leadership	HBU Main Campus	0	1		0	4	
			Online	0	2		0	9	
		Biblical Languages Track	Online	1	0		6	0	
		None	HBU Main Campus	6	3	-50.00	26	16	-38.46
			Online	21	11	-47.62	81	46	-43.21
		Theological Studies	HBU Main Campus	0	3		0	18	
			Online	0	5		0	15	
Master of Business Admin.	Total	Total	HBU Main Campus	73	72	-1.37	341	426	24.93
			Online	51	47	-7.84	210	166	-20.95

(Continued)

Enrollment and Credit Hour Report FINAL Spring 2022, at Census 876d 1975 086e B*EdiOd 1976e04d of 04 of 04 decorate Student Enrollment by Program and Campus February 3, 2022

				Spring 2020-21 HC as of CENSUS	Spring 2021-22 HC as of CENSUS	One Year % Change	Spring 2020-21 SCH as of CENSUS	Spring 2021-22 SCH as of CENSUS	One Year % Change SCH
Degree	Major	Concentration	Campus						

				Spring 2020-21 HC as of CENSUS	Spring 2021-22 HC as of CENSUS	One Year % Change	Spring 2020-21 SCH as of CENSUS	Spring 2021-22 SCH as of CENSUS	One Year % Change SCH
Degree	Major	Concentration	Campus						
Master of Business Admin.	Business Administration	None	HBU Main Campus	7	5	-28.57	32	27	-15.63
			Online	7	7	0.00	27	28	3.70
		Org. Development & Change	HBU Main Campus	6	6	0.00	27	38	40.74
			Online	9	8	-11.11	44	31	-29.55
		Sustainability	Online	0	1		0	6	
	Data Analytics	None	HBU Main Campus	3	10	233.33	12	69	475.00
Master of Divinity	Total	Total	HBU Main Campus	32	25	-21.88	227	215	-5.29
			Online	12	18	50.00	59	99	67.80
	Biblical Studies	Biblical Languages Track	HBU Main Campus		-				

				Spring 2020-21 HC as of CENSUS	Spring 2021-22 HC as of CENSUS	One Year % Change	Spring 2020-21 SCH as of CENSUS	Spring 2021-22 SCH as of CENSUS	One Year % Change SCH
Degree	Major	Concentration	Campus						


				Spring 2020-21 HC as of CENSUS	Spring 2021-22 HC as of CENSUS	One Year % Change	Spring 2020-21 SCH as of CENSUS	Spring 2021-22 SCH as of CENSUS	One Year % Change SCH
Degree	Major	Concentration	Campus						


				Spring 2020-21 HC as of CENSUS	Spring 2021-22 HC as of CENSUS	One Year % Change	Spring 2020-21 SCH as of CENSUS	Spring 2021-22 SCH as of CENSUS	One Year % Change SCH
Degree	Major	Concentration	Campus						
Master of Education	Curriculum and Instruc.w/	All Level Art/Music/ Span/P.E.	HBU Main Campus						
	Cert.			3	3	0.00	18	18	0.00
		Curriculum and Instruc. 7-12	HBU Main Campus	3	4	33.33	15	24	60.00
		Generalist EC-6	HBU Main Campus	96	neralist				

				Spring 2020-21 HC as of CENSUS	Spring 2021-22 HC as of CENSUS	One Year % Change	Spring 2020-21 SCH as of CENSUS	Spring 2021-22 SCH as of CENSUS	One Year % Change SCH
Degree	Major	Concentration	Campus						
Master of	Curriculum	Mid Schl	HBU Main						

				Spring 2020-21 HC as of CENSUS	Spring 2021-22 HC as of CENSUS	One Year % Change	Spring 2020-21 SCH as of CENSUS	Spring 2021-22 SCH as of CENSUS	One Year % Change SCH
Degree	Major	Concentration	Campus						
Master of Education	Higher Education	Higher EdBusiness Management	HBU Main Campus	1	0		6	0	
			Online	1	2	100.00	2	6	200.00
		Counseling	Online	2	3	50.00	6	9	

	Spring 2020-21 HC as of CENSUS	Spring 2021-22 HC as of 2021/15/2/S	One Year % Change	Spring 2020-21 SCH as of CENSUS	Spring 2021-22 SCH as of CENSUS	One Year %







			Spring 2020-21 HC as of CENSUS	Spring 2021-22 HC as of CENSUS	One Year % Change	Spring 2020-21 SCH as of CENSUS	Spring 2021-22 SCH as of CENSUS	One Year % Change SCH
Degree	Major		'	'	1			



				Spring 2020-21 HC as of CENSUS	Spring 2021-22 HC as of CENSUS	One Year % Change	Spring 2020-21 SCH as of CENSUS	Spring 2021-22 SCH as of CENSUS	One Year % Change SCH
Degree	Major	Concentration	Campus						
Non-Degree Seeking GR	ADM/CERT/	None	HBU Main Campus	0	1		0	6	
			Online	1	2	100.00	8	6	-25.00
	Counselor Education Cert.	None	HBU Main Campus	1	0		6	0	
	Licensed Prof. Counselor	None	HBU Main Campus	2	27	1250.00	6	90	1400.00
	Licensed Spec. School Psyc.	None	HBU Main Campus	3	1	-66.67	13	3	-76.92

Enrollment and Credit Hour Report FINAL Spring 2022, at Census Student Credit Hours (SCH) by Schedule Type February 3, 2022

			Spring 2020-21 SCH as of CENSUS	Spring 2021-22 SCH as of CENSUS	One Year % Change
Level	College				
Undergraduate	School of Christian Thought	Total	2,220	2,332	5.05
		Online-Hybrid	24	9	-62.50
		Independent Study	18	3	-83.33
		Lecture	1,446	1,606	11.07
		Online 100%	732	714	-2.46
	College of Science and Engineering	Total	5,763	5,914	2.62
		Lab	0	0	
		Lecture	5,592	5,455	-2.45
		Online 100%	171	459	168.42
	School of Fine Arts	Total	2,438	0	
		Lab	0	0	
		Online-Hybrid	9	0	
		Independent Study	67	0	
		Lecture	2,086	0	
		Online 100%	276	0	

(Continued)

Enrollment and Credit Hour Report FINAL Spring 2022, at Census Student Credit Hours (SCH) by Schedule Type February 3, 2022

			Spring 2020-21 SCH as of CENSUS	Spring 2021-22 SCH as of CENSUS	One Year % Change
Level	College				
Undergraduate	School of Humanities	Total	7,832	0	
		Lab	0	0	
		Online-Hybrid	165	0	
		Independent Study	0	0	
		Lecture	6,533	0	
		Online 100%	1,134	0	
	College of Education and Behavioral Scie	Total	3,498	3,864	10.46
		Online-Hybrid	0	12	
		Independent Study	3	3	0.00
		Lecture	2,491	2,830	13.61
		Online 100%	1,004	1,019	1.49
	School of Nursing and Allied Health				

Enrollment and Credit Hour Report FINAL Spring 2022, at Census Student Credit Hours (SCH) by Schedule Type February 3, 2022

			Spring 2020-21 SCH as of CENSUS	Spring 2021-22 SCH as of CENSUS	One Year % Change
Level	College				
	School of Fine Arts	Total			

Enrollment and Credit Hour Report FINAL Spring 2022, at Census Business and Education Leveling Courses by Schedule Type February 3, 2022

			Spring 2020-21					
			Schedul	е Туре				
			Lecture	Internship	Online 100%	All		
		Hours	Hours	Hours	Hours	Hours		
College	Course Type							
Business	HRM-MS		27		207	234		
	HRM-MS Leveling	•			48	48		
	MBA	54	141		239	434		
	MBA Leveling				117	117		
	All	54	168		611	833		
Education	Course Type							
	PSYC-MA		772	13	81	866		
	PSYC-MA Leveling							
	All		772	13	81	866		
All		54	940	13	692	1,699		

Enrollment and Credit Hour Report FINAL Spring 2022, at Census Business and Education Leveling Courses by Schedule Type February 3, 2022

	Spring 2021-22							
		Schedu	Іе Туре					
	Online-Hy brid	Lecture	Internship	Online 100%	All			
	Hours	Hours	Hours	Hours	Hours			
College								

Enrollment and Credit Hour Report FINAL Spring 2022, at Census Business Leveling Courses by Student Campus February 3, 2022

Spring 2020-21	Spring 2021-22

Enrollment and Credit Hour Report FINAL Spring 2022, at Census Business Leveling Courses by Student Campus February 3, 2022

		Spring 2	2020-21		Spring 2021-22				
		S	chedule Type)		S			
		Online-Hy brid	Lecture	Online 100%	All	Online-Hy brid	Lecture	Online 100%	All
		Hours	Hours	Hours	Hours	Hours	Hours	Hours	Hours
Course Type	Student Campus								
MBA Leveling									
	HBU Main Campus		•	47	47			80	80
	Online		•	70	70		•	60	60
	All			117	117			140	140
All		54	168	611	833	2	254	497	753

Enrollment and Credit Hour Report FINAL Spring 2022, at Census Graduate Cohort Enrollment by Degree February 3, 2022

		Spring 2020-21 as of CENSUS	Spring 2021-22 as of CENSUS	One Year % Change	Spring 2020-21 SCH as of CENSUS	Spring 2021-22 SCH as of CENSUS	One Year % Change SCH
Degree							
Total		173	138	-20.23	939	804	-14.38
Master of Divinity		44	43	-2.27	286	314	9.79
	Cohort	1	0	•	6	0	
	On Campus	31	25	-19.35	221	215	-2.71
	Online	12	18	50.00	59	99	67.80

Enrollment and Credit Hour Report FINAL Spring 2022, at Census Certificate Enrollment February 3, 2022

	Certificates			One Year % Change
Undergraduate	Total	0	4	
	CBUS	0	1	
	CDAN	0	3	
Graduate Student	Total	4	8	100.00
	CAPO	0	1	
	CCLL	0	1	
	CDAN	0	2	
	CGEM	0	1	
	CGRK	0	1	
	Cert. in Addiction/Recovery	1	0	
	СРНА	0	2	
	Cert. in Pro. Life Coaching	1	0	
	Cert. in Marriage/Fam. Studies	2	0	
Total	Total	4	12	200.00

Students pursuing multiple certificates are reported for each certificate, these numbers also reflect certificates pursued by degree-seeking students.